

Oklahoma Child Care & Early Education 2023

Cherokee County

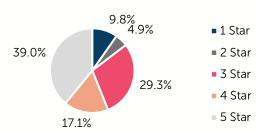
COUNTY SEAT: Tahlequah QUALITY RANK: 28



Need: Children Needing Care While Parents Work

AGE	CHILD POPULATION	CHILDREN WITH WORKING PARENTS	
	NUMBER	NUMBER	PERCENT
0-5	3,390	1,837	54.2%
6-12	4,445	3,086	69.4%
0-12	7,835	4,923	62.8%

Quality: Star Ratings For Child Care Facilities



Availability: Licensed Child Care

	NUMBER OF FACILITIES	TOTAL CAPACITY	DHS SUBSIDY
COUNTY TOTAL	41	1,385	66.9%
CENTERS	28	1,254	67.4%
HOMES	13	131	61.8%

Amount Of Care Sought

■ Full-Time

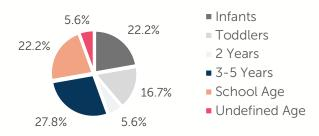
Part-Time

Affordability: Child Care Cost

CENTER AVERAGE FULL-TI		HOMES AVERAGE FULL-TIME WEEKLY		
UNDER 1	\$199.85	UNDER 1	\$157.96	
1 YEAR \$184.68		1 YEAR	\$151.19	
2 YEARS \$176.62		2 YEARS	\$144.42	
3 YEARS	\$166.32	3 YEARS	\$143.35	
4-5 YEARS \$151.09		4-5 YEARS	\$136.31	
KINDERGARTEN	\$149.03	KINDERGARTEN	\$133.18	
SCHOOL AGE+	\$134.18	SCHOOL AGE+	\$126.67	

3.1% of children whose parents work receive child care paid for by OKDHS subsidy. n/a: no facilities operate in the county, #: no data reported for county

Ages For Whom Care Is Sought

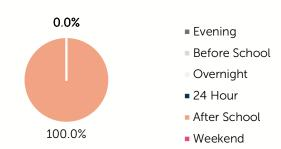


Early Education

AGE	4 YEAR OLD PRE-KINDERGARTEN		KINDERGARTEN	
	½ DAY	FULL DAY	½ DAY	FULL DAY
# OF SITES	0	12	0	14
# ENROLLED	0	434	0	544

72.9% of 4 year olds are enrolled in a full or part day Pre-K program. **88.9%** of 5 year olds are enrolled in a full or part day Kindergarten program.

Non-traditional Schedules Sought



FOR INFO ABOUT CHILD CARE IN THIS COUNTY CONTACT: