

Oklahoma Child Care & Early Education 2023

Osage County

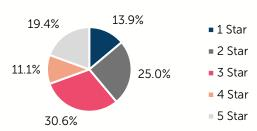
COUNTY SEAT: Pawhuska QUALITY RANK: 47



Need: Children Needing Care While Parents Work

AGE	CHILD POPULATION	CHILDREN WITH WORKING PARENTS		
	NUMBER	NUMBER	PERCENT	
0-5	2,992	1,632	54.5%	
6-12	4,139	2,607	63.0%	
0-12	7,131	4,239	59.4%	

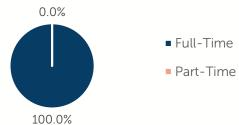
Quality: Star Ratings For Child Care Facilities



Availability: Licensed Child Care

	NUMBER OF FACILITIES	TOTAL CAPACITY	DHS SUBSIDY
COUNTY TOTAL	36	978	69.3%
CENTERS	16	788	74.2%
HOMES	20	190	48.9%

Amount Of Care Sought

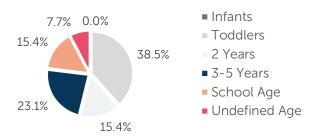


Affordability: Child Care Cost

_							
CENTERS AVERAGE FULL-TIME WEEKLY		HOMES AVERAGE FULL-TIME WEEKLY					
UNDER 1	\$159.22	UNDER 1	\$154.69				
1 YEAR	\$152.28	1 YEAR	\$151.07				
2 YEARS	\$145.72	2 YEARS	\$143.67				
3 YEARS	\$142.65	3 YEARS	\$140.00				
4-5 YEARS	\$128.00	4-5 YEARS	\$135.33				
KINDERGARTEN	\$111.00	KINDERGARTEN	\$123.43				
SCHOOL AGE+ \$100.57		SCHOOL AGE+	\$112.69				

7.7% of children whose parents work receive child care paid for by OKDHS subsidy. n/a: no facilities operate in the county, #: no data reported for county

Ages For Whom Care Is Sought



Early Education

AGE	4 YEAR OLD PRE-KINDERGARTEN		KINDER	GARTEN
	½ DAY	FULL DAY	½ DAY	FULL DAY
# OF SITES	0	12	0	2
# ENROLLED	0	218	0	285

39.8% of 4 year olds are enrolled in a full or part day Pre-K program. **53.5%** of 5 year olds are enrolled in a full or part day Kindergarten program.

Non-traditional Schedules Sought

0.0%

- Evening
- Before School
- Overnight
- 24 Hour
- After School
- Weekend