

Oklahoma Child Care & Early Education 2023

Tulsa County

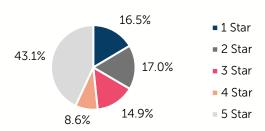
COUNTY SEAT: Tulsa QUALITY RANK: 49



Need: Children Needing Care While Parents Work

AGE	CHILD POPULATION	CHILDREN WITH WORKING PARENTS	
	NUMBER	NUMBER	PERCENT
0-5	52,245	32,410	62.0%
6-12	64,901	44,771	69.0%
0-12	117,146	77,181	65.9%

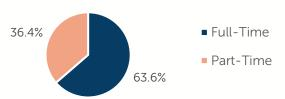
Quality: Star Ratings For Child Care Facilities



Availability: Licensed Child Care

	NUMBER OF FACILITIES	TOTAL CAPACITY	DHS SUBSIDY	
COUNTY TOTAL	571	26,565	73.6%	
CENTERS	240	23,369	72.7%	
HOMES	331	3,196	79.9%	

Amount Of Care Sought

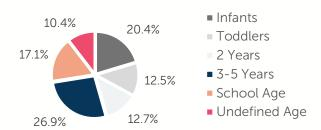


Affordability: Child Care Cost

CENTERS AVERAGE FULL-TIME WEEKLY		HOMES AVERAGE FULL-TIME WEEKLY		
UNDER 1	\$249.45	UNDER 1	\$184.32	
1 YEAR	\$229.85	1 YEAR	\$178.53	
2 YEARS	\$214.41	2 YEARS	\$170.71	
3 YEARS	\$202.11	3 YEARS	\$165.76	
4-5 YEARS	\$189.41	4-5 YEARS	\$156.21	
KINDERGARTEN	\$163.70	KINDERGARTEN	\$144.15	
SCHOOL AGE+	\$138.11	SCHOOL AGE+	\$129.38	

9.6% of children whose parents work receive child care paid for by OKDHS subsidy. n/a: no facilities operate in the county, #: no data reported for county

Ages For Whom Care Is Sought



Early Education

AGE	4 YEAR OLD PRE-KINDERGARTEN		KINDER	GARTEN
	½ DAY	FULL DAY	½ DAY	FULL DAY
# OF SITES	10	96	0	110
# ENROLLED	383	5,827	0	8,646

68.6% of 4 year olds are enrolled in a full or part day Pre-K program. **93.3%** of 5 year olds are enrolled in a full or part day Kindergarten program.

Non-traditional Schedules Sought

