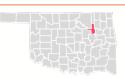


Oklahoma Child Care & Early Education 2024

Tulsa County

COUNTY SEAT: Tulsa

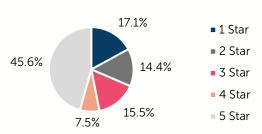
QUALITY RANK: 55



Need: Children Needing Care While Parents Work

AGE	CHILD POPULATION	CHILDREN WITH WORKING PARENTS		
	NUMBER	NUMBER	PERCENT	
0-5	52,245	32,981	63.1%	
6-12	64,901	44,558	68.7%	
0-12	117,146	77,539	66.2%	

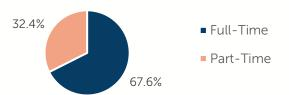
Quality: Star Ratings For Child Care Facilities



Availability: Licensed Child Care

	NUMBER OF FACILITIES	TOTAL CAPACITY	DHS SUBSIDY
COUNTY TOTAL	563	26,590	74.4%
CENTERS	246	23,423	73.4%
HOMES	317	3,167	82.0%

Amount Of Care Sought

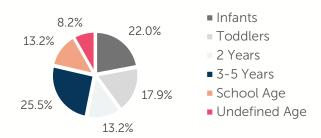


Affordability: Child Care Cost

CENTERS AVERAGE FULL-TIME WEEKLY		HOMES AVERAGE FULL-TIME WEEKLY	
UNDER 1	\$252.65	UNDER 1	\$197.42
1 YEAR	\$234.54	1 YEAR	\$192.00
2 YEARS	\$219.00	2 YEARS	\$181.11
3 YEARS	\$207.28	3 YEARS	\$176.37
4-5 YEARS \$179.98		4-5 YEARS	\$164.90
KINDERGARTEN \$159.43		KINDERGARTEN	\$153.00
SCHOOL AGE+	\$136.07	SCHOOL AGE+	\$139.34

10.5% of children whose parents work receive child care paid for by OKDHS subsidy. n/a: no facilities operate in the county, #: no data reported for county

Ages For Whom Care Is Sought



Early Education

AGE	4 YEAR OLD PRE-KINDERGARTEN		KINDER	GARTEN
	½ DAY	FULL DAY	½ DAY	FULL DAY
# OF DISTRICTS	2	18	0	19
# ENROLLED	378	5,654	0	8,664

66.7% of 4 year olds are enrolled in a full or part day Pre-K program. **93.5%** of 5 year olds are enrolled in a full or part day Kindergarten program.

Non-traditional Schedules Sought

