

Oklahoma Child Care & Early Education 2023

Delaware County

COUNTY SEAT: Jay

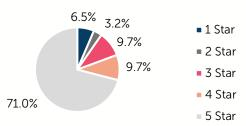
QUALITY RANK: 5



Need: Children Needing Care While Parents Work

AGE	CHILD POPULATION	CHILDREN WITH WORKING PARENTS	
	NUMBER	NUMBER	PERCENT
0-5	2,323	1,324	57.0%
6-12	3,237	2,188	67.6%
0-12	5,560	3,512	63.2%

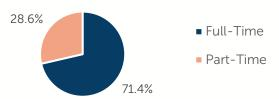
Quality: Star Ratings For Child Care Facilities



Availability: Licensed Child Care

	NUMBER OF FACILITIES	TOTAL CAPACITY	DHS SUBSIDY
COUNTY TOTAL	32	1,131	92.4%
CENTERS	17	961	93.5%
HOMES	15	170	85.9%

Amount Of Care Sought

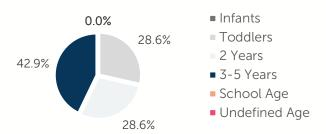


Affordability: Child Care Cost

CENTERS AVERAGE FULL-TIME WEEKLY		HOMES AVERAGE FULL-TIME WEEKLY		
UNDER 1	\$169.92	UNDER 1	\$169.09	
1 YEAR	\$157.54	1 YEAR	\$169.09	
2 YEARS	\$155.27	2 YEARS	\$166.63	
3 YEARS	\$149.08	3 YEARS	\$160.86	
4-5 YEARS \$132.29		4-5 YEARS	\$157.46	
KINDERGARTEN \$116.00		KINDERGARTEN	\$155.10	
SCHOOL AGE+	\$114.67	SCHOOL AGE+	\$163.75	

6.8% of children whose parents work receive child care paid for by OKDHS subsidy. n/a: no facilities operate in the county, #: no data reported for county

Ages For Whom Care Is Sought



Early Education

AGE	4 YEAR OLD PRE-KINDERGARTEN		KINDER	GARTEN
	½ DAY	FULL DAY	½ DAY	FULL DAY
# OF SITES	0	8	0	9
# ENROLLED	0	354	0	484

90.1% of 4 year olds are enrolled in a full or part day Pre-K program. **113.9%** of 5 year olds are enrolled in a full or part day Kindergarten program.

Non-traditional Schedules Sought

0.0%

- Evening
- Before School
- Overnight
- 24 Hour
- After School
- Weekend

FOR INFO ABOUT CHILD CARE IN THIS COUNTY CONTACT: