

# Oklahoma Child Care & Early Education 2023

## **Creek County**

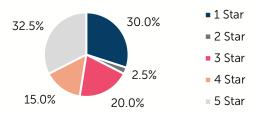
COUNTY SEAT: Sapulpa QUALITY RANK: 30



#### **Need:** Children Needing Care While Parents Work

AGE	CHILD POPULATION	CHILDREN WITH WORKING PARENTS	
	NUMBER	NUMBER	PERCENT
0-5	5,072	2,887	56.9%
6-12	6,669	4,352	65.3%
0-12	11,741	7,239	61.7%

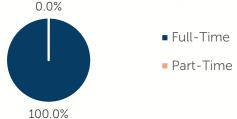
## Quality: Star Ratings For Child Care Facilities



#### Availability: Licensed Child Care

	NUMBER OF FACILITIES	TOTAL CAPACITY	DHS SUBSIDY	
COUNTY TOTAL	40	1,662	71.5%	
CENTERS	25	1,527	74.2%	
HOMES	15	135	40.7%	

## Amount Of Care Sought

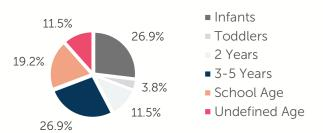


#### Affordability: Child Care Cost

CENTERS AVERAGE FULL-TIME WEEKLY		HOMES AVERAGE FULL-TIME WEEKLY		
UNDER 1	\$177.44	UNDER 1	\$145.38	
1 YEAR	\$166.13	1 YEAR	\$143.85	
2 YEARS	\$158.17	2 YEARS	\$141.15	
3 YEARS	\$151.92	3 YEARS	\$141.15	
4-5 YEARS	\$128.00	4-5 YEARS	\$138.46	
KINDERGARTEN	\$115.75	KINDERGARTEN	\$119.50	
SCHOOL AGE+	\$93.00	SCHOOL AGE+	\$115.00	

## **7.8%** of children whose parents work receive child care paid for by OKDHS subsidy. n/a: no facilities operate in the county, #: no data reported for county

## Ages For Whom Care Is Sought



#### **Early Education**

AGE	4 YEAR OLD PRE-KINDERGARTEN		KINDER	GARTEN
	½ DAY	FULL DAY	½ DAY	FULL DAY
# OF SITES	0	17	0	17
# ENROLLED	0	672	0	923

**76.9%** of 4 year olds are enrolled in a full or part day Pre-K program. **96.0%** of 5 year olds are enrolled in a full or part day Kindergarten program.

#### Non-traditional Schedules Sought

