

# Oklahoma Child Care & Early Education 2023

# **State of Oklahoma**

# **Need:** Children Needing Care While Parents Work

AGE	CHILD POPULATION	CHILDREN WITH WORKING PARENTS		
	NUMBER	NUMBER	PERCENT	
0-5	294,104	181,059	61.6%	
6-12	380,683	266,090	69.9%	
0-12	674,787	447,149	66.3%	

#### Availability: Licensed Child Care

	NUMBER OF FACILITIES	TOTAL CAPACITY	DHS SUBSIDY
COUNTY TOTAL	3,108	124,186	73.8%
CENTERS	1,478	109,235	74.4%
HOMES	1,630	14,951	69.7%

#### Affordability: Child Care Cost

AGE	CENTERS AVERAGE FULL- TIME WEEKLY		HOMES AVERAGE FULL-TIME WEEKLY	
	Metro	Rural	Metro	Rural
UNDER 1	\$237.52	\$165.06	\$188.49	\$145.84
1 YEAR	\$218.90	\$155.07	\$182.20	\$141.66
2 YEARS	\$204.30	\$147.33	\$174.52	\$138.85
3 YEARS	\$192.32	\$141.68	\$168.85	\$134.83
4-5 YEARS	\$180.42	\$132.47	\$159.80	\$131.97
KINDERGARTEN	\$157.42	\$122.68	\$147.87	\$127.00
SCHOOL AGE+	\$130.48	\$112.57	\$133.72	\$125.91

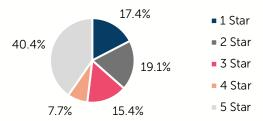
1.9% (Rural counties) and 4.6% (Metropolitan counties) of children whose parents work receive child care paid for by OKDHS subsidy.
n/a: no facilities operate in the county, #: no data reported for county

#### **Early Education**

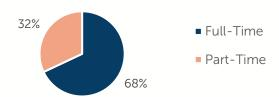
AGE	4 YEAR OLD PRE-KINDERGARTEN		KINDERGARTEN	
	½ DAY	FULL DAY	½ DAY	FULL DAY
# OF SITES	76	756	13	831
# ENROLLED	2,487	33,340	95	49,914

**69.3%** of 4 year olds are enrolled in a full or part day Pre-K program. **95.3%** of 5 year olds are enrolled in a full or part day Kindergarten program.

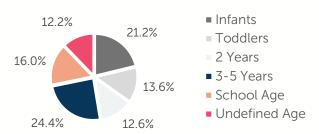
# Quality: Star Ratings For Child Care Facilities



## **Amount Of Care Sought**



### Ages For Whom Care Is Sought



# Non-traditional Schedules Sought

